





Reduces lumps for improved material handling

The Tuffer® aerator/lump breaker effectively reduces moist, semimoist, or dry solids down to grain size. The counter-rotation of the fast moving blades helps to reduce lumps with ease and aerates the material. The result is a more consistent particle size and a fluffier bulk solid. Material will gravity feed and flow easier, improving overall handling efficiency.

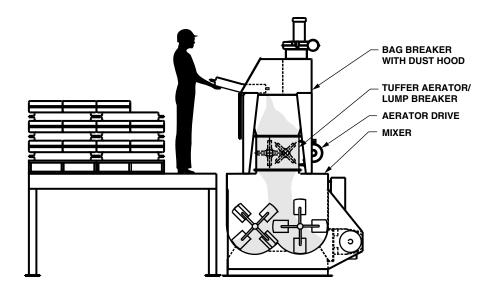
Features

- Abrasion resistant flexible urethane blades
- Air purge shaft seals
- Rugged construction
- V-belt drive
- Low profile design
- Self cleaning
- Low cost

Options

- Stainless steel construction
- Special finishes
- Stainless steel blades
- Variable speed drive
- Shear bar
- Special voltages and frequencies
- Outboard bearings
- Stuffing box shaft seal for high temperature material

Typical application



The Tuffer aerator/lump breaker will handle:

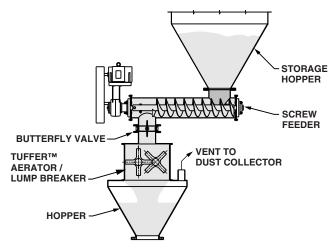
- Alumina
- Ball clay
- Barite
- Bauxite
- **Bentonite**
- Borax
- Calcium carbonate
- Cement
- Feldspar
- Fine coal
- Flour
- Fluorspar
- Fly ash
- Gypsum

- - Iron oxide
 - Kaolin clay
 - Lime
 - Milk powder
 - Molding
 - sand
 - **PVC** resin
 - Quartz
 - Silica sand
 - Soda ash
 - Sodium sulfate
 - Sugar
 - Talc

 - And more

How the Tuffer aerator/ lump breaker works

To control the inlet flow, material must be fed into the Tuffer aerator/lump breaker by a feeding device, such as a screw or vibratory feeder. When the material is fed into the Tuffer aerator/lump breaker, a double set of counter-rotating blades drive the bulk solids through to break up the lumps of material. The Tuffer aerator/lump breaker uses the centrifugal force generated by the closely spaced blades to reduce the bulk solids to a smoother, fluffier consistency.



Construction features:

The Tuffer aerator/lump breaker consists of two independently driven shafts powered by a v-belt drive system. Each shaft has a number of heavy duty blades mounted close together to control the particle size desired. This simple free-wheeling design eliminates high friction forces, lowering horsepower requirements and the need for complex parts and synchronization.

For even finer particle breakdown, a shear bar design is also available. The shear bar design consists of two rapidly rotating shafts with closely spaced cross bars that rotate through a fixed set of bars on either side.

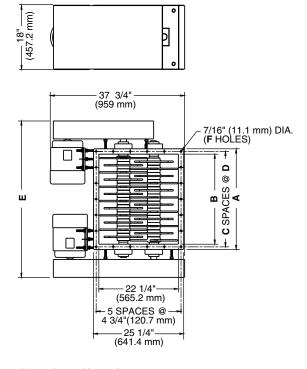
The Tuffer aerator/lump breaker is available in various sizes and capacities to suit most process requirements. The low profile design permits installation in new and existing systems.

Power requirements:

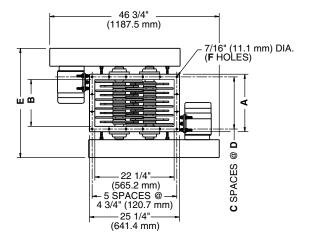
Standard Operating Voltage: 230/460 VAC 3 phase 60 Hz

Standard Operating Temperature: 150° Fahrenheit/65° Celsius

Dimensions and specifications



Model No.	A	В	С	D	E	F	Motor H.P.	Shipping Weight
2412	16-1/8" (409.6mm)	13-1/8" (333.4mm)	3	4-7/8" (123.8mm)	30-5/8" (778mm)	16	2	525 lbs. (238 kgs)
2424	28-1/8" (714.4mm)	25-1/8" (638.2mm)	6	4-7/16" (112.7mm)	43-3/4" (1111mm)	22	5	650 lbs. (295 kgs)
2436	40-1/8" (1019.2mm)	37-1/8" (943.0mm)	7	5-1/2" (139.7mm)	55-1/2" (1410mm)	24	7.5	800 lbs. (363 kgs)
2442	46-1/8" (1171.6mm)	43-1/8" (1095.4mm)	8	5-9/16" (141.3mm)	61-1/2" (1562mm)	26	10	885 lbs. (401 kgs)



Specifications subject to change without notice.

Dynamic Air Conveying Systems[®] and TUFFER[®] are registered trademarks of Dynamic Air Inc., St. Paul, MN, USA.

© 2016, Dynamic Air Inc.
Printed in U.S.A. • Bulletin 9512-2 (dm2)



Corporate Headquarters

Dynamic Air Inc. • St. Paul, MN USA • +1 651 484-2900

Worldwide Offices

Brazil • China • United Kingdom

www.dynamicair.com